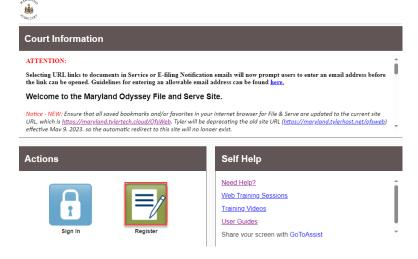


There are two portals to access when filing into the Maryland Judiciary's Electronic Court system (MDEC). One is File & Serve, where you electronically file and the other is the Maryland Judiciary Record Search Portal, where you view documents within a case. Note: You must register for both portals to have access to MDEC.

MDCOURTS.GOV/EFILING - http://mdcourts.gov/mdec/efiling.html. Visit this site to learn how to get started and to access e-filing resources including user guides and webinars.



MDEC FILE & SERVE - You must register! - https://maryland.tylertech.cloud/ofsweb.



Please review this section when registering to e-file on MDEC File & Serve Portal. (See Managing the Firm Account (Firm Administrator) on page ten of the Policies and Procedures Manual).

- 1. Attorneys and support staff must register. Identify at least two Firm Administrators.
- The Firm Administrator registers the agency and performs the following tasks:
  - Send email invite to firm users (agency/group) including all attorneys and support staff:
    - Click Actions, Firm Users, copy link from Join My Firm and place in body of email.
    - > Send to staff.
    - > Repeat for onboarding of new employees.
  - b. Set up Waiver account for your agency to use:
    - > Click Actions, Payment Accounts, Add Payment Account.
    - ➤ Enter **Payment Account Name**, select Payment Account Type **Waiver**.
    - > Save Changes.

## E-filing for the Office of the Public Defender (OPD)

- c. Add **OPD** attorneys to Firm:
  - Click Actions, Firm Attorneys, Add Firm Attorney.
  - > Enter 10-digit attorney number, Verify. Attorney's name will populate. Save Changes.
  - > Repeat for onboarding of new attorneys.
- d. Add **OPD** Generic Attorney to Firm:
  - > Click Actions, Firm Attorneys, Add OPD Generic Attorney.
  - ➤ Enter attorney number (assigned by JIS). Verify. Attorney's name will populate.
  - > Save Changes.
- 3. Add OPD Generic email address to File & Serve as a Service Contact:
  - ➤ Click Actions, Firm Service Contacts, Add Service Contact.
  - ➤ Enter Firm Name to fit in the First Name/Last Name fields (Ex. First Name: Caroline County Last Name: OPD).
  - > Enter the generic email address in the Email field and select Make This Contact Public.
  - > Save Changes.
- 4. It is generally recommended to add the attorney assigned to the case as a service contact as well.
  - **→** Click **Actions, Firm Service Contacts, Add Service Contact**.
  - > Enter attorneys First Name/Last Name, and email address and select Make This Contact Public.
  - > Save Changes.
- 5. Add the above service contact to each case where the attorney represents when e-filing. (See page twenty-two of the e-filing process in the <u>Policies and Procedures Manual</u>).

### Filing into the District Courts:

The OPD Attorney will select the party they are filing on behalf of, and add the OPD Generic Attorney as the filing attorney. Note: When the courts receive the District Court e-filings, if submission is in compliance with Title 20 Rules, the Court will review and accept. The OPD Generic Attorney will automatically pass over to the court's case management system. This will allow office access on the remote portal for attorneys to view documents.

### Filing into the Circuit Courts:

The OPD Attorney will select the party they are filing on behalf of and <u>add themselves</u>, in <u>addition to adding the OPD Generic Attorney</u>. Note: When the courts receive the Circuit Court e-filings if the submission is in compliance with Title 20 Rules, the Court will review and accept. The above attorney, along with the OPD Generic Attorney, will automatically pass over to the court's case management system. This will allow the individual attorney and office access to the remote portal to view documents.

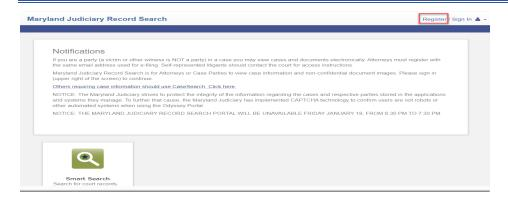
#### E-filing Assistance:

Call 800.297.5377, Monday - Friday (8 a.m. - 8 p.m. EST) or email mdcourts@service-now.com.

MARYLAND JUDICIARY RECORD SEARCH PORTAL - You must register! -

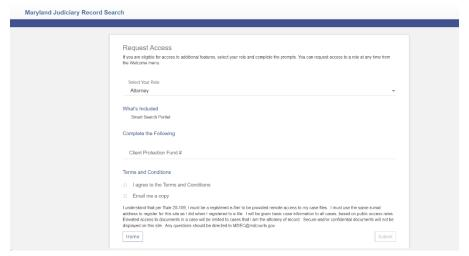
https://mdecportal.courts.state.md.us/mdodysseyportal

# E-filing for the Office of the Public Defender (OPD)



Please review this section when attorneys register to view documents on the search portal (See <a href="https://www.mdcourts.gov/sites/default/files/import/mdec/pdfs/stateofmarylandrecordsearch.pdf">https://www.mdcourts.gov/sites/default/files/import/mdec/pdfs/stateofmarylandrecordsearch.pdf</a>)

1. Attorneys must register and request elevated access. *How do you request elevated access?* Once registered, sign in and request access by selecting State's Attorney Role and entering Client Protection Fund Number (CPF).



(Note: Please register and request before go-live date as it can take up to a week for the JIS Support staff to process).

**Access:** This portal provides secure access to all case information, including document images, to all authorized parties in a case in accordance with Title 20 of the Maryland Rules of Practice and Procedure that govern electronic filing and access to those records. The Users **cannot** see sealed indictment cases or protected arrest warrant cases.